
# **Unleash Your Rhythm: The Ultimate Guide to Learning to Play Drums**

## : Embark on a Rhythmic Odyssey

In the realm of music, drumming stands out as a captivating art form that transcends boundaries. Whether you're a seasoned musician or an aspiring beginner, the allure of playing drums beckons, promising an exhilarating journey filled with rhythm, coordination, and self-expression.



# How To Build A Djembe: Necessary Things Need To Go Along With Your Djembe: Learning To Play Drums

by Walter Trobisch

 $\bigstar \bigstar \bigstar \bigstar \bigstar 5$  out of 5

Language : English File size : 17791 KB Text-to-Speech : Enabled Screen Reader : Supported Enhanced typesetting: Enabled Print length : 284 pages : Enabled Lendina



This comprehensive guide will serve as your trusted companion as you embark on this rhythmic odyssey. We will explore the fundamentals of drumming, from understanding the drum set to mastering essential techniques. Along the way, you will gain valuable insights into music theory, drum notation, and the tools and resources available to facilitate your learning.

#### **Chapter 1: Anatomy of a Drum Set**

Before delving into the world of drumming, it's essential to familiarize yourself with the primary components of a drum set. This includes:

- Kick Drum: The massive drum played with a foot pedal, providing the foundation for the beat.
- Snare Drum: The versatile drum with a distinctive "snare" sound, used for both rhythm and accents.
- Tom-Toms: A set of smaller drums with different pitches, used to create fills and accents.
- Cymbals: Metal disks that produce a shimmering sound when struck, including hi-hats, crashes, and rides.
- Hi-Hat Stand: A metal stand that holds two cymbals together, played with a foot pedal for alternating accents.
- Drum Throne: An adjustable seat that provides a comfortable position for the drummer.

#### **Chapter 2: Essential Drumming Techniques**

Now that you know your drum set, let's dive into the fundamental techniques that will form the basis of your drumming skills:

- Matched Grip: A common grip where both hands hold the drumsticks in the same way, allowing for precise control.
- Traditional Grip: A grip where the left hand holds the stick upside down, providing a different feel and articulation.

- Basic Strokes: Master the quarter note, eighth note, and sixteenth note strokes, which form the building blocks of drum patterns.
- Hand Coordination: Develop the ability to play different rhythms with each hand independently.
- Foot Technique: Learn the proper use of the foot pedals for kick drum and hi-hat, ensuring a steady and powerful beat.
- **Fill-Ins:** Explore various fill patterns to add embellishments and transitions to your playing.

### **Chapter 3: Music Theory for Drummers**

While drumming is primarily about rhythm, understanding basic music theory can greatly enhance your playing:

- Time Signatures: Learn how to read and interpret time signatures, which indicate the number of beats per measure and the type of note that receives one beat.
- Notes and Rests: Understand the different note values and their corresponding lengths, as well as the use of rests for silence.
- Rhythm Reading: Develop the ability to read and translate drum notation into actual rhythms.
- Tempo: Learn to control the speed and consistency of your playing using a metronome.
- Dynamics: Discover how to vary the volume and intensity of your playing to create musical expression.

# **Chapter 4: Drum Exercises and Practice Regimens**

Regular practice is crucial for developing your drumming skills. Here are some effective exercises:

- Rudiments: Practice basic drum rudiments such as single strokes, double strokes, and paradiddles to improve your coordination and dexterity.
- Grooves: Learn and practice different drum grooves, which are rhythmic patterns that form the foundation of many musical styles.
- **Fills:** Develop your fill vocabulary by practicing various fill patterns to enhance your transitions and solos.
- Sight Reading: Challenge yourself to read and play drum notation at sight, improving your ability to follow written music.
- **Ear Training:** Listen to different drummers and try to identify the rhythms, techniques, and styles they use.

# **Chapter 5: Tools and Resources for Learning Drums**


In addition to practice, there are several resources available to support your drumming journey:

- Drum Lessons: Consider taking drum lessons from a qualified instructor to receive personalized guidance and feedback.
- Online Drum Lessons: Explore online drum lessons that offer interactive courses and video tutorials.
- Drum Software: Utilize drum software programs to practice, record, and create drum patterns.

- Drum Forums and Communities: Join online forums and communities to connect with other drummers, share knowledge, and find resources.
- Live Performances: Attend live drum performances to observe professional drummers and get inspired.

### **Chapter 6: : The Rhythm Within**

As you embark on the path of learning to play drums, remember that the true essence lies in the rhythm within you. With dedication, practice, and a passion for music, you can harness this rhythm and unlock the captivating world of drumming. Embrace the challenges, enjoy the process, and let the beat ignite your soul.



# How To Build A Djembe: Necessary Things Need To Go Along With Your Djembe: Learning To Play Drums

by Walter Trobisch

★ ★ ★ ★ ★ 5 out of 5

Language : English

File size : 17791 KB

Text-to-Speech : Enabled


Screen Reader : Supported

Enhanced typesetting : Enabled

Print length : 284 pages


Lending : Enabled





# An Immersive Exploration into the World of Big Note Sheet Music with Lettered Noteheads: A Revolutionary Tool for Aspiring Musicians

: Embarking on a Musical Odyssey The pursuit of musical excellence is an enriching and fulfilling endeavor, yet the path to mastery can often be shrouded in challenges....



## **Politics And The Street In Democratic Athens**

The streets of democratic Athens were a lively and chaotic place, full of people from all walks of life. The city was home to a large and diverse population,...