# Seam Squares for Quicker Quilts: A Revolutionary Journey for Quilters

Embrace the world of quilting with a groundbreaking technique that will transform your craft: seam squares. These ingenious little helpers promise to expedite your quilting journey, allowing you to create beautiful and precise quilts in a fraction of the time.



### 10-Minute Blocks: 3-Seam Squares for Quicker Quilts: Jelly Rolls, Layer Cakes or Yardage by Suzanne McNeill

**★** ★ ★ ★ 4.6 out of 5 Language : English File size : 25355 KB Text-to-Speech : Enabled Screen Reader : Supported Enhanced typesetting: Enabled Print length : 137 pages Paperback : 96 pages Item Weight : 10.8 ounces

Dimensions : 6.5 x 0.25 x 9.25 inches



#### **Unlock the Benefits of Seam Squares**

Seam squares, as the name suggests, are tiny squares of fabric that are used to join the seams of your quilt blocks. Unlike traditional seam allowances where fabric is folded over and stitched down, seam squares provide a more precise and efficient way to connect quilt blocks with minimal bulk.

The advantages of using seam squares are numerous:

- Quicker Quilting: By eliminating the need for folding and stitching down seam allowances, seam squares significantly reduce the time it takes to assemble quilt blocks.
- Precision and Accuracy: The use of seam squares ensures uniform and accurate seam allowances, resulting in flawlessly joined quilt blocks.
- Reduced Bulk: Seam squares eliminate the extra layers of fabric that result from traditional seam allowances, making for a flatter and more professional-looking quilt.
- Versatile Patterns: Seam squares open up a world of possibilities for creating intricate and complex quilt patterns with ease.
- Suitable for all Skill Levels: Whether you're a beginner or an experienced quilter, seam squares are accessible and beneficial to all.

#### **Materials for Seam Square Quilting**

Embarking on a seam square quilting adventure requires a few essential materials:

- **Fabric for Seam Squares:** Choose a lightweight cotton fabric that coordinates with your quilt colors. Consider using fabric scraps to minimize waste.
- Quilt Blocks: Prepare your quilt blocks in advance using your preferred method.

- Quilt Ruler: A quilting ruler with a 45-degree angle is crucial for cutting accurate squares.
- Rotary Cutter: A sharp rotary cutter will make cutting the seam squares a breeze.
- Sewing Machine: A basic sewing machine capable of handling multiple layers of fabric is necessary.

#### **Techniques for Using Seam Squares**

Mastering the art of seam square quilting involves a few simple techniques:

- Cutting Seam Squares: Using a quilt ruler and rotary cutter, cut tiny squares of fabric, typically measuring 1 inch or 1.5 inches in size.
- Joining Quilt Blocks: Place a seam square at each intersection of your quilt blocks, aligning the squares with the seam lines.
- Stitching Seam Squares: Stitch around the perimeter of the seam square, securing it to the quilt blocks. Repeat this process for all seam junctions.


#### **Creative Possibilities with Seam Squares**

Beyond the time-saving and precision advantages, seam squares unleash a world of creative opportunities:

- Color Combinations: Use different colored seam squares to create striking patterns and visual interest.
- Appliqué Embellishments: Sew decorative fabrics or motifs onto seam squares to add a touch of personalization.

- **Geometric Designs:** Utilize seam squares to construct sophisticated geometric quilt patterns with ease.
- Quilt Borders: Create unique and eye-catching quilt borders by incorporating seam squares.
- **Mini Quilts:** Experiment with seam squares to create charming mini quilts that showcase intricate patterns.

Embrace the revolutionary technique of seam squares and transform your quilting experience. Not only will you save time and achieve impeccable precision, but you'll also unlock a world of creative possibilities. Whether you're a seasoned quilter or just starting your journey, seam squares are an invaluable tool that will elevate your craft to a whole new level. Happy quilting!




## 10-Minute Blocks: 3-Seam Squares for Quicker Quilts: Jelly Rolls, Layer Cakes or Yardage by Suzanne McNeill

★ ★ ★ ★ ★ 4.6 out of 5 : English Language : 25355 KB File size Text-to-Speech : Enabled Screen Reader : Supported Enhanced typesetting: Enabled Print length : 137 pages Paperback : 96 pages Item Weight : 10.8 ounces


Dimensions : 6.5 x 0.25 x 9.25 inches





### An Immersive Exploration into the World of Big Note Sheet Music with Lettered Noteheads: A Revolutionary Tool for Aspiring Musicians

: Embarking on a Musical Odyssey The pursuit of musical excellence is an enriching and fulfilling endeavor, yet the path to mastery can often be shrouded in challenges....



#### **Politics And The Street In Democratic Athens**

The streets of democratic Athens were a lively and chaotic place, full of people from all walks of life. The city was home to a large and diverse population,...