How To Play Harmonica For Kids

The harmonica, also known as the mouth organ, is a versatile and expressive instrument that can be enjoyed by musicians of all ages. For kids, learning to play the harmonica can be a fun and rewarding experience that fosters musical creativity, coordination, and self-expression. This comprehensive guide will provide step-by-step instructions, tips, and resources to help kids get started on their harmonica journey.

Choosing the Right Harmonica

Selecting the appropriate harmonica for kids is crucial for a positive learning experience. Here are some factors to consider:

- **Key:** The diatonic harmonica, which comes in different keys, is a popular choice for beginners. The key of C is widely recommended for kids due to its ease of playability.
- Number of Holes: Harmonicas typically have 10 to 12 holes. A 10-hole harmonica is suitable for kids as it provides a good range of notes without being overwhelming.
- **Size:** Choose a harmonica that is small enough for kids' hands to comfortably grip and manipulate.


Getting Started

Step 1: Holding the Harmonica

How To Play Harmonica for Kids by Timothy Rommen

★ ★ ★ ★ ★ 4.4 out of 5

Language : English



File size : 5888 KB
Screen Reader: Supported
Print length : 105 pages



- Hold the harmonica with your left hand, using your thumb and forefinger to support its body.
- Place your lips over the mouthpiece, sealing it around the hole you want to play.

Step 2: Blowing and Drawing

- To produce a sound, blow air into the harmonica through the mouthpiece.
- Conversely, to draw a note, inhale air through the mouthpiece.

Step 3: Playing Single Notes

- Find the hole corresponding to the note you want to play on the harmonica.
- Seal your lips over the hole and blow or draw to produce the sound.

Step 4: Combining Notes

 Once you can play single notes, start combining them to create melodies. Experiment with different fingerings and blowing/drawing techniques to find the desired sounds.

Learning the Basics

The Major Scale

- The major scale is a fundamental melodic pattern that forms the basis of many songs.
- On a harmonica in the key of C, the major scale can be played by blowing holes 1, 2, 3, 4, 5, 6, and 7.

Simple Songs

- Start with simple songs that use a limited range of notes.
- Popular beginner songs for harmonica include "Twinkle Twinkle Little
 Star," "Mary Had a Little Lamb," and "Hot Cross Buns."

Chording

- Chording on the harmonica involves playing multiple notes simultaneously.
- Place your finger over the holes corresponding to the root, third, and fifth notes of the chord to create basic chords.

Practice and Improvement

Regular Practice

- The key to becoming proficient on the harmonica is consistent practice.
- Dedicate a specific time each day to playing and honing your skills.

Listening and Imitation

- Listen to recordings of harmonica players and try to imitate their techniques and phrasing.
- Pay attention to the dynamics, articulation, and breathing patterns of experienced performers.

Finding a Mentor or Teacher

- Consider getting lessons from a qualified harmonica teacher or joining a music program.
- Professional guidance can accelerate your progress and provide valuable feedback.

Resources for Kids

Educational Websites

- Harmonica Online: https://harmonica.online/
- Kids Music Corner: https://www.kidsmusiccorner.com/harmonica.html
- Musical U: https://www.musical-u.com/learn/harmonica/

Interactive Apps

- Harmonica Fun: https://apps.apple.com/us/app/harmonicafun/id519243383
- Harmonica Hero: https://www.amazon.com/Harmonica-Hero-Songbook-App/dp/B0188J3490
- Harmonica Tutor: https://play.google.com/store/apps/details?
 id=com.creativeapps.harmonica


Learning to play the harmonica can be a joyful and rewarding musical endeavor for kids. By following the steps outlined in this guide and practicing regularly, young musicians can develop their skills, express their creativity, and experience the unique joys of this versatile instrument. With the right support and resources, kids can embark on an exciting journey filled with musical growth and expression.



How To Play Harmonica for Kids by Timothy Rommen


★★★★★ 4.4 out of 5
Language: English
File size: 5888 KB
Screen Reader: Supported
Print length: 105 pages





An Immersive Exploration into the World of Big Note Sheet Music with Lettered Noteheads: A Revolutionary Tool for Aspiring Musicians

: Embarking on a Musical Odyssey The pursuit of musical excellence is an enriching and fulfilling endeavor, yet the path to mastery can often be shrouded in challenges....



Politics And The Street In Democratic Athens

The streets of democratic Athens were a lively and chaotic place, full of people from all walks of life. The city was home to a large and diverse population,...