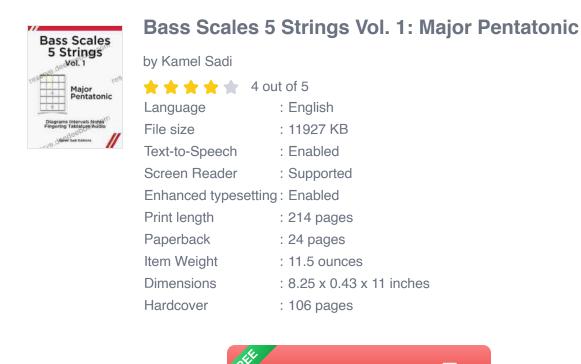
# Bass Scales: Strings, Volume, Major Pentatonic, and Beyond

#### What is a Bass Scale?

A bass scale is a series of musical notes played in a specific order. Scales are used to create melodies, harmonies, and solos. There are many different types of bass scales, but one of the most common is the major pentatonic scale.





#### The Major Pentatonic Scale

The major pentatonic scale is a five-note scale that consists of the following notes:

\* Root \* Minor second \* Major third \* Perfect fourth \* Perfect fifth

The major pentatonic scale is often used in blues, rock, and country music. It is a versatile scale that can be used to create a wide variety of musical textures.

#### **Bass Scale Strings**

The strings on a bass guitar are tuned to the following notes:

\* Low E (4th string) \* A (3rd string) \* D (2nd string) \* G (1st string)

When playing a bass scale, it is important to use the correct strings. The following table shows the correct strings for each note in the major pentatonic scale:

Note | String | I---I | Root | Low E | | Minor second | A | | Major third | D |
Perfect fourth | G | | Perfect fifth | Low E (octave) |

#### **Bass Scale Volume**

The volume of your bass scale is an important factor to consider. The volume should be loud enough to hear clearly, but not so loud that it is overpowering. The best way to find the right volume is to experiment and see what works best for you.

#### **Bass Scale Techniques**

There are many different techniques that can be used to play bass scales. Some of the most common techniques include:


\* Fingerstyle: This technique involves using your fingers to pluck the strings. \* Pickstyle: This technique involves using a pick to pluck the


strings. \* Slap bass: This technique involves slapping the strings with your thumb and popping them with your fingers.

The best way to learn how to play bass scales is to practice regularly. Start by practicing the major pentatonic scale in different positions on the bass. Once you have mastered the major pentatonic scale, you can start learning other bass scales.

Bass scales are an essential part of any bass player's toolkit. They can be used to create a wide variety of musical textures and styles. By practicing bass scales regularly, you can improve your playing skills and expand your musical vocabulary.







### **Bass Scales 5 Strings Vol. 1: Major Pentatonic**

by Kamel Sadi

🚖 🚖 🚖 🌟 4 out of 5	
Language	: English
File size	: 11927 KB
Text-to-Speech	: Enabled
Screen Reader	: Supported
Enhanced typesetting	g: Enabled
Print length	: 214 pages
Paperback	: 24 pages
Item Weight	: 11.5 ounces
Dimensions	: 8.25 x 0.43 x 11 inches
Hardcover	: 106 pages





# An Immersive Exploration into the World of Big Note Sheet Music with Lettered Noteheads: A Revolutionary Tool for Aspiring Musicians

: Embarking on a Musical Odyssey The pursuit of musical excellence is an enriching and fulfilling endeavor, yet the path to mastery can often be shrouded in challenges....

## **Politics And The Street In Democratic Athens**

The streets of democratic Athens were a lively and chaotic place, full of people from all walks of life. The city was home to a large and diverse population,...

Politics and the Street in Democratic Athens ALEN GOTTESMAN